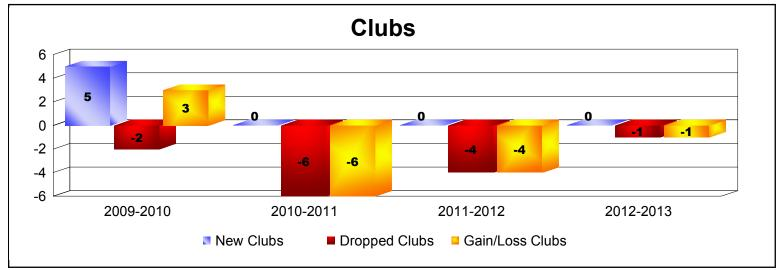
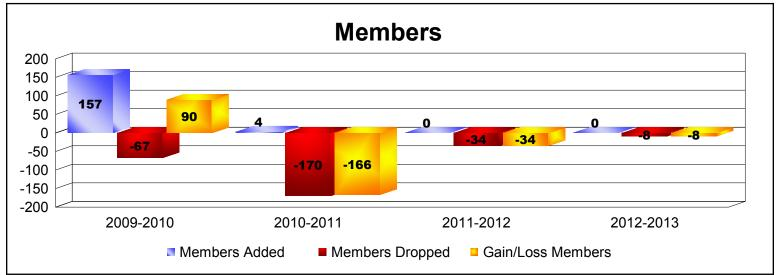
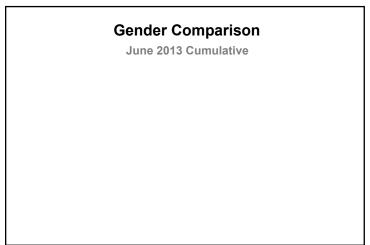
**Disbanded Districts**As of June 2013 Cumulative

Year	New Clubs	Dropped Clubs	Gain/ Loss Clubs	New Members	Charter Members	Reinstate Members	Transfer Members	Total Member Added	Total Members Dropped	Gain/ Loss Members
2009-2010	5	-2	3	13	143	0	1	157	-67	90
2010-2011	0	-6	-6	3	0	1	0	4	-170	-166
2011-2012	0	-4	-4	0	0	0	0	0	-34	-34
2012-2013	0	-1	-1	0	0	0	0	0	-8	-8
Average	1	-3	-2	4	36	0	0	40	-70	-30









MBR0065 Page 1 of 1 9/2/2014 12:32:11PM